Intralipid® 30% (lipid injectable emulsion), for intravenous use

Initial U.S. Approval: 1993

RECENT MAJOR CHANGES	
Boxed Warning (Removed)	5/2023
Dosage and Administration (2.1, 2.2, 2.3)	2/2024
Contraindications (4)	5/2023
Warnings and Precautions (5.1)	2/2024

-----INDICATIONS AND USAGE------

Intralipid is indicated as a source of calories and essential fatty acids for adult and pediatric patients requiring parenteral nutrition (PN) and as a source of essential fatty acids for prevention of essential fatty acid deficiency (EFAD).

-----DOSAGE AND ADMINISTRATION-----

- Intralipid 30% Pharmacy Bulk Package is for admixing only and is **not** intended for direct intravenous infusion. (2.1)
- · Admixtures containing Intralipid 30% are prepared by a healthcare provider. (2.1)
- Intralipid 30% must be combined with other PN fluids so that the resulting admixture has a final lipid concentration of no more than 20% (0.2 g lipid per mL of admixture). (2.1, 2.2) • Protect the admixed PN solution from light. (2.2, 16)
- Recommended dosage depends on age, energy expenditure, clinical status, body weight, tolerance, ability to metabolize and eliminate lipids, and consideration of additional energy given to the patient. (2.3)

	Nutritional Requirements
Age	Recommended Initial Dosage and Maximum Dosage
Birth to 2 years of age (including preterm and	Initial 0.5 g/kg/day
term neonates)	not to exceed 3 g/kg/day
Pediatric patients 2 to <12	Initial 1 to 2 g/kg/day
years of age	not to exceed 2.5 g/kg/day
Pediatric patients 12 to 17	Initial 1 g/kg/day
years of age	not to exceed 2 g/kg/day
	1 g/kg/day (stable)
Adults	≤1 g/kg/day (critically ill)
	not to exceed 2.5 g/kg/day

-----DOSAGE FORMS AND STRENGTHS-----30% Injectable Emulsion

• 150 g/500 mL (0.3 g/mL) of lipid in Pharmacy Bulk Package (3)

-----CONTRAINDICATIONS-----

• Known hypersensitivity to egg, soybean, or peanut, or any of the active ingredients or excipients. (4, 5.3)

Severe disorders of lipid metabolism characterized by hypertriglyceridemia (serum triglyceride > 1,000 mg/dL). (4, 5.7)

-----WARNINGS AND PRECAUTIONS-----

- Risk of Clinical Decompensation with Rapid Infusion of Intravenous Lipid Emulsion in Neonates and Infants: Acute respiratory distress, metabolic acidosis, and death after rapid infusion of intravenous lipid emulsions have been reported. When Intralipid 30% is diluted to 20%, strictly adhere to the recommended total daily dosage; the hourly infusion rate should not exceed 0.125 g/kg/hour for neonates and infants.
- Risk of Parenteral Nutrition-Associated Liver Disease (PNALD): Increased risk in patients who receive PN for extended periods of time, especially preterm neonates. Monitor liver function tests; if abnormalities occur consider discontinuation or dosage reduction. (5.2, 6.1, 8.4)
- Hypersensitivity Reactions: Monitor for signs or symptoms.
- Discontinue infusion if reactions occur. (5.3) • Risk of Infections, Fat Overload Syndrome, Refeeding Syndrome, and Hypertriglyceridemia: Monitor for signs and
- symptoms; monitor laboratory parameters. (5.4, 5.5, 5.6, 5.7) • Aluminum Toxicity: Increased risk in patients with renal impairment, including preterm neonates. (5.8, 8.4)

-----ADVERSE REACTIONS-----Most common adverse drug reactions (≥5%) from clinical trials in adults were nausea, vomiting, and pyrexia. Most common adverse drug reactions (≥5%) from clinical trials in pediatric patients were anemia, vomiting, increased gammaglutamyltransferase, and cholestasis. (6.1)

To report SUSPECTED ADVERSE REACTIONS, contact Fresenius Kabi USA, LLC at 1-800-551-7176 or FDA at 1-800-FDA-1088 or www.fda.gov/medwatch.

-----DRUG INTERACTIONS-----

Vitamin K Antagonists (e.g., warfarin): Anticoagulant activity may be counteracted; increase monitoring of coagulation parameters. (7)

See 17 for PATIENT COUNSELING INFORMATION.

Revised: 3/2024

FULL PRESCRIBING INFORMATION: CONTENTS*

INDICATIONS AND USAGE DOSAGE AND ADMINISTRATION

2.1 Important Preparation and Administration Instructions 2.2 Admixture Preparation Instructions

2.3 Recommended Dosage and Administration 3 DOSAGE FORMS AND STRENGTHS

CONTRAINDICATIONS

WARNINGS AND PRECAUTIONS

5.1 Clinical Decompensation with Rapid Infusion of Intravenous Lipid Emulsion in Neonates and Infants 5.2 Parenteral Nutrition-Associated Liver Disease and Other

Hepatobiliary Disorders 5.3 Hypersensitivity Reactions 5.4 Infections

5.6 Refeeding Syndrome 5.7 Hypertriglyceridemia 5.8 Aluminum Toxicity

5.5 Fat Overload Syndrome

5.9 Monitoring/Laboratory Tests 6 ADVERSE REACTIONS

6.1 Clinical Trials Experience 6.2 Postmarketing Experience

DRUG INTERACTIONS USE IN SPECIFIC POPULATIONS

8.1 Pregnancy 8.2 Lactation

8.4 Pediatric Use 8.5 Geriatric Use

10 OVERDOSAGE 11 DESCRIPTION 12 CLINICAL PHARMACOLOGY

12.1 Mechanism of Action 12.2 Pharmacodynamics

12.3 Pharmacokinetics 13 NONCLINICAL TOXICOLOGY

13.1 Carcinogenesis, Mutagenesis, Impairment of Fertility 14 CLINICAL STUDIES 14.1 Adult Clinical Studies

14.2 Pediatric Clinical Studies 16 HOW SUPPLIED/ STORAGE AND HANDLING

17 PATIENT COUNSELING INFORMATION

Sections or subsections omitted from the full prescribing information are not listed.

FULL PRESCRIBING INFORMATION

1 INDICATIONS AND USAGE Intralipid® is indicated as a source of calories and essential fatty acids for adult and pediatric patients requiring parenteral nutrition and as a source of essential fatty acids for prevention of essential fatty acid deficiency (EFAD).

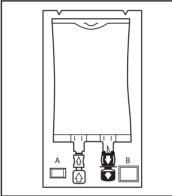
2 DOSAGE AND ADMINISTRATION

2.1 Important Preparation and Administration Instructions

- Intralipid 30% Pharmacy Bulk Package is for admixing use only
- and is **not** intended for direct intravenous administration. • Admixtures containing Intralipid 30% are prepared and administered by a healthcare provider in the inpatient setting Isee Dosage and Administration (2.2)].
- Patients and caregivers may administer admixtures containing Intralipid for home use after appropriate training by a trained healthcare provider Isee Patient Counseling Information (17)].
- Intralipid 30% must be combined with other PN fluids so that the resulting admixture has a final lipid concentration of no more than 20% (0.2 g lipid per mL of admixture). Refer to Admixture Preparation Instructions *Isee Dosage and* Administration (2.2)1.
- When Intralipid 30% is diluted to 20%, strictly adhere to the recommended total daily dosage; the hourly infusion rate should not exceed 0.125 g/kg/hour for neonates and infants
- Isee Warnings and Precautions (5.1)]. Intralipid admixtures with osmolarity
- o Greater than or equal to 900 mOsm/L must be infused through a central vein.
- \circ Less than 900 mOsm/L may be administered either through a central or peripheral vein.
- Use a 1.2 micron in-line filter during admixture administration. • PN admixtures should use a dedicated infusion line without any connections. Do not connect multiple medications in
- To prevent air embolism, use a non-vented infusion set or close the vent on a vented set and fully evacuate residual gas
- in the bag prior to admixture administration. • The flow rate of the admixture should be controlled with an infusion pump. Do not pressurize the flexible bag to increase flow rates, and if administration is controlled by a pumping
- device, turn off the pump before the bag runs dry. • Do not use infusion sets and lines that contain di-2-ethylhexyl phthalate (DEHP), including infusion sets that contain polyvinyl chloride (PVC) components, because they contain DEHP as a
- After connecting the infusion set, start infusion of PN admixture with Intralipid immediately. Complete the infusion

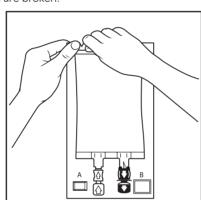
2.2 Admixture Preparation Instructions

Use the following instructions to prepare the Intralipid 30% Pharmacy Bulk Package for transfer to a compounding bag:



1. Inspect Bag

- Inspect the integrity indicator (Oxalert®) (A) before
- removing the overpouch
- Discard the product if the indicator is black, overpouch is opened or damaged, emulsion color is not white, or seals of bag are broken.

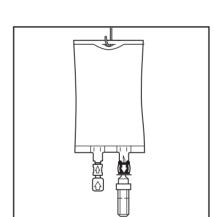


2. Remove Overpouch

- Place the bag on a clean, flat surface. Tear the overpouch at notch and pull down
- Discard the Oxalert sachet (A) and the oxygen absorber (B).
- Visually inspect the bag and contents for particulate matter and discoloration prior to administration. The lipid emulsion should be a homogenous liquid with a milky white
- appearance. If the mixture is not white or the emulsion has separated (noted by discoloration, phase separation, or oily droplets), or if particulates and/or leakage are observed, discard the bag.

- Identify the infusion port (blue cap with the arrow pointing away from the bag).
- Immediately before inserting the compounding set, break
- off the blue infusion port cap. • Use a suitable sterile transfer device or dispensing set with
- an external spike diameter of 5.5 to 5.7 mm. • Hold the base of the infusion port.
- Insert the spike through the infusion port by rotating your wrist slightly until the spike is inserted.

• Do not pierce the infusion port more than once.



4. Transfer to the Compounding Bag

- Hang the bag using the hanger cut and start transfer to
- the compounding bag. Discard unused portion.

Use the Intralipid 30% immediately for admixing after removal from the overpouch. If not used immediately, the product can be stored for no longer than 24 hours at 2°C to 8°C (36°F to 46°F). After removal from storage, and once the closure is penetrated, use Pharmacy Bulk Package contents within 4 hours. • Diluting Intralipid 30% to a 10% or 20% concentration with an

intravenous fluid such as normal saline or other diluent does not produce a dilution that is equivalent in composition to Intralipid 10% or 20% intravenous lipid emulsions. Therefore, diluents other than dextrose and amino acids should not be used to prepare admixtures for direct intravenous administration

<u>Admixing Instructions</u>

- Prepare the admixture in PN containers using strict aseptic techniques to avoid microbial contamination.
- Do not add Intralipid 30% Pharmacy Bulk Package to the PN container first; destabilization of the lipid may occur. The prime destabilizers of emulsions are excessive acidity (such as a pH <5) and inappropriate electrolyte content. Amino acid solutions exert buffering effects that protect the emulsion from destabilization. Give careful consideration to the addition of divalent cations (Ca++ and Mg++), which have been shown to cause emulsion instability.
- Do not inject additives directly into Intralipid.
- Intralipid 30% may be mixed with amino acid and dextrose injections to produce "all-in-one" PN admixtures. The mixing sequence below must be followed for manual compounding to minimize pH-related problems by ensuring that typically acidic dextrose injections are not mixed with lipid emulsions
- alone; shake bags gently after each addition o Transfer dextrose injection to the PN container.
- o Transfer amino acid injection.
- o Transfer Intralipid 30%.
- Simultaneous transfer of amino acid injection, dextrose injection, and Intralipid to the PN container is also permitted; follow automated compounding device instructions as indicated. Use gentle agitation during admixing to minimize localized concentration effects.
- Additions to the PN admixtures should be evaluated by a pharmacist for compatibility. Questions about compatibility may be directed to Fresenius Kabi.
- Inspect the admixture to ensure that precipitates have not formed during preparation of the admixture and the emulsion has not separated. Discard the admixture if any of the above are observed.
- Infuse admixtures containing Intralipid immediately. If not used immediately, store admixtures under refrigeration at 2°C to 8°C (36°F to 46°F) for no longer than 24 hours. Infusion must be complete within 24 hours after removal from refrigeration.
- Discard any remaining admixture. · Protect the admixed PN solution from light.

within 24 hours.

(5.7)1.

- 2.3 Recommended Dosage and Administration • The recommended nutritional requirements of lipid and recommended dosages of Intralipid to be administered to meet those requirements for adults and pediatric patients are
- provided in Table 1. • The dosing of Intralipid depends on the patient's individual energy requirements influenced by age, body weight, tolerance, clinical status, and the ability to metabolize and
- eliminate lipids. • When determining dose, energy supplied by dextrose and amino acids from PN, as well as energy from oral or enteral nutrition, has to be taken into account. Energy and lipid provided from lipid-based medications should also be taken
- into account (e.g., propofol). • Prior to administration of admixtures with Intralipid, correct severe fluid and electrolyte disorders and measure serum triglyceride levels to establish a baseline value. In patients with elevated triglyceride levels, initiate Intralipid at a lower dosage and titrate in smaller increments, monitoring the triglyceride levels with each adjustment Isee Warnings and Precautions

Table 1: Recommended Pediatric and Adult Dosage for Intralipid Concentrations of 20% or less in an Admixture

Nutritional Requirements

	Nutritional Requirements
Age	Recommended Initial Dosage and Maximum Dosage
Birth to 2 years of age (including preterm and term neonates*) Isee Warnings and Precautions (5.1)]	Initial 0.5 g/kg/day not to exceed 3 g/kg/day**
Pediatric patients 2 to <12 years of age	Initial 1 to 2 g/kg/day not to exceed 2.5 g/kg/day**
Pediatric patients 12 to 17 years of age	Initial 1 g/kg/day not to exceed 2 g/kg/day**
Adults	1 g/kg/day in stable patients ≤1 g/kg/day in critically ill patients not to exceed 2.5 g/kg/day**

* The neonatal period is defined as including term, post-term, and preterm neonates. The neonatal period for term and postterm neonates is the day of birth plus 27 days. For preterm neonates, the neonatal period is defined as the day of birth through the expected age of delivery plus 27 days (i.e., 44 weeks post-menstrual age).

** Daily dosage should also not exceed a maximum of 60% of total energy requirements *Isee Overdosage (10)1.* Dosage Modifications in Patients with Essential Fatty Acid

Deficiency

When admixtures with Intralipid are administered to correct essential fatty acid deficiency (EFAD), supply 8% to 10% of caloric input from Intralipid in order to provide adequate amounts of linoleic and linolenic acids.

3 DOSAGE FORMS AND STRENGTHS

Intralipid 30% is a sterile, homogenous, milky, white lipid

injectable emulsion in Flexible Containers supplied as: • 150 g/500 mL (0.3 g/mL) of lipid in 500 mL Pharmacy Bulk

Package

Hepatobiliary Disorders

- 4 CONTRAINDICATIONS • Known hypersensitivity to egg, soybean, peanut, or any of the active or inactive ingredients in Intralipid Isee Warnings and
- Precautions (5.3)1 • Severe disorders of lipid metabolism characterized by hypertriglyceridemia (serum triglyceride >1,000 mg/dL) [see Warnings and Precautions (5.7)]

5 WARNINGS AND PRECAUTIONS

5.1 Clinical Decompensation with Rapid Infusion of

Intravenous Lipid Emulsions in Neonates and Infants In the postmarketing setting, serious adverse reactions including acute respiratory distress, metabolic acidosis, and death have been reported in neonates and infants after rapid infusion of intravenous lipid emulsions. Hypertriglyceridemia was commonly

reported. Intralipid 30% Pharmacy Bulk Package is not intended for direct infusion. When it is diluted to 20%, strictly adhere to the recommended total daily dosage; the hourly infusion rate should not exceed 0.125 g/kg/hour.

Preterm and small for gestational age infants have poor clearance of intravenous lipid emulsion and increased free fatty acid plasma levels following lipid emulsion infusion. Carefully monitor the infant's ability to eliminate the infused lipids from the circulation (e.g., measure serum triglycerides and/or plasma free fatty acid levels). If signs or poor clearance of

Overdosage (10)1. 5.2 Parenteral Nutrition-Associated Liver Disease and Other

lipids from the circulation occur, stop the infusion and initiate a

medical evaluation [see Warnings and Precautions (5.5, 5.7) and

Risk of Parenteral Nutrition-Associated Liver Disease Parenteral nutrition-associated liver disease (PNALD), also referred to as intestinal failure- associated liver disease (IFALD), can present as cholestasis or hepatic steatosis, and may progress to steatohepatitis with fibrosis and cirrhosis (possibly leading to chronic hepatic failure). The etiology of PNALD is multifactorial; however, intravenously administered phytosterols (plant sterols) contained in plant-derived lipid emulsions, including Intralipid. have been associated with development of PNALD.

In a randomized study of neonates and infants expected to be treated with PN for at least 28 days, parenteral nutritionassociated cholestasis (PNAC), a precursor to PNALD, developed more frequently in Intralipid-treated patients than patients treated with a 4-oil mixed lipid emulsion. Isee Adverse Reactions (6.1), Use in Specific Populations (8.4)1.

Monitor liver tests in patients treated with admixtures containing Intralipid and consider discontinuation or dosage reduction if abnormalities occur.

Other Hepatobiliary Disorders Hepatobiliary disorders including cholecystitis and cholelithiasis have developed in some PN-treated patients without preexisting

Monitor liver tests when administering admixtures containing Intralipid. Patients developing signs of hepatobiliary disorders should be assessed early to determine whether these conditions are related to Intralipid use.

5.3 Hypersensitivity Reactions

Intralipid contains soybean oil and egg phospholipids, which may cause hypersensitivity reactions. Cross reactions have been observed between soybean and peanut. Intralipid is contraindicated in patients with known hypersensitivity to egg, soybean, peanut or any of the active or inactive ingredients in Intralipid. If a hypersensitivity reaction occurs, stop infusion of admixtures containing Intralipid immediately and initiate appropriate treatment and supportive measures.

5.4 Infections Parenteral nutrition, such as Intralipid, can support microbial growth and is an independent risk factor for the development of catheter-related bloodstream infections. To decrease the risk of infectious complications, ensure aseptic techniques are used for catheter placement, catheter maintenance, and preparation

and administration of admixtures containing Intralipid. Monitor for signs and symptoms of infection including fever and chills, as well as laboratory test results that might indicate infection (including leukocytosis and hyperglycemia). Perform frequent checks of the intravenous catheter insertion site for edema, redness, and discharge

5.5 Fat Overload Syndrome

Fat overload syndrome is a rare condition that has been reported with intravenous lipid injectable emulsions and is characterized by a sudden deterioration in the patient's condition (e.g., fever, anemia, leukopenia, thrombocytopenia, coagulation disorders, hyperlipidemia, hepatomegaly, deteriorating liver function, and central nervous system manifestations such as coma). A reduced or limited ability to metabolize lipids, accompanied by prolonged plasma clearance (resulting in higher lipid levels), may result in this syndrome. Although fat overload syndrome has been most frequently observed when the recommended lipid dose or infusion rate was exceeded, cases have also been described when the lipid formulation was administered according to instructions.

If signs or symptoms of fat overload syndrome occur, stop the infusion of admixtures containing Intralipid. The syndrome is usually reversible when the infusion of the lipid emulsion is stopped

5.6 Refeeding Syndrome Administering PN to severely malnourished patients may result in refeeding syndrome, which is characterized by the intracellular shift of potassium, phosphorus, and magnesium as patients become anabolic. Thiamine deficiency and fluid retention may also develop. To prevent these complications, closely monitor severely malnourished patients and slowly increase their nutrient

>1.000 mg/dL.

5.7 Hypertriglyceridemia The use of Intralipid is contraindicated in patients with hypertriglyceridemia with serum triglyceride concentrations

Patients with conditions such as inherited lipid disorders, obesity, diabetes mellitus, or metabolic syndromes have a higher risk of developing hypertriglyceridemia with the use of Intralipid. In addition, patients with hypertriglyceridemia may have worsening of their hypertriglyceridemia with administration of Intralipid Excessive dextrose administration may further increase such risk.

Evaluate patients' capacity to metabolize and eliminate the infused lipid emulsion by measuring serum triglycerides before the start of infusion (baseline value) and regularly throughout treatment. If triglyceride levels are above 400 mg/dL in adults, stop the Intralipid infusion and monitor serum triglyceride levels to avoid clinical consequences of hypertriglyceridemia such as pancreatitis. In pediatric patients with hypertriglyceridemia, lower triglyceride levels (i.e., below 400 mg/dL) may be associated with adverse reactions. Monitor serum triglyceride levels to avoid potential complications with hypertriglyceridemia such as pancreatitis, lipid pneumonitis, and neurologic changes,

including kernicterus. To minimize the risk of new or worsening of hypertriglyceridemia, assess high-risk patients for their overall energy intake including other sources of lipids and dextrose, as well as concomitant drugs that may affect lipid and dextrose metabolism.

5.8 Aluminum Toxicity

Intralipid contains no more than 25 mcg/L of aluminum. Prolonged PN administration in patients with renal impairment may result in aluminum reaching toxic levels. Preterm neonates are at greater risk because their kidneys are immature, and they require large amounts of calcium and phosphate solutions that contain aluminum.

Patients with impaired kidney function, including preterm neonates, who receive parenteral levels of aluminum at greater than 4 to 5 mcg/kg/day can accumulate aluminum at levels associated with central nervous system and bone toxicity. Tissue loading in these patients may occur at even lower rates of administration.

5.9 Monitoring/Laboratory Tests

Monitor fluid status closely in patients with pulmonary edema or heart failure.

340 567

Throughout treatment, monitor serum triglycerides *Isee* Warnings and Precautions (5.7)1, essential fatty acids, fluid and electrolyte status, serum osmolarity, blood glucose, liver and kidney function, blood count (including platelets), and coagulation parameters.

The lipids contained in Intralipid may interfere with some laboratory tests (e.g., hemoglobin, lactate dehydrogenase, bilirubin, oxygen saturation) if blood is sampled before lipids have cleared from the bloodstream. Conduct these tests at least 6 hours after stopping the infusion.

Intralipid contains vitamin K that may counteract anticoagulant activity [see Drug Interactions (7)].

6 ADVERSE REACTIONS

Adverse reactions described elsewhere in this Prescribing Information are:

- Clinical Decompensation with Rapid Infusion of Intravenous Lipid Emulsion in Neonates and Infants Isee Warnings and Precautions (5.1)]
- Parenteral Nutrition-Associated Liver Disease and Other Hepatobiliary Disorders Isee Warnings and Precautions (5.2)] Hypersensitivity Reactions [see Warnings and Precautions (5.3)]
- Infections *Isee Warnings and Precautions (5.4)*]
- Fat Overload Syndrome *Isee Warnings and Precautions (5.5)*]
- Refeeding Syndrome *Isee Warnings and Precautions (5.6)*] • Hypertriglyceridemia *Isee Warnings and Precautions (5.7)]*
- Aluminum Toxicity *Isee Warnings and Precautions (5.8)*]

6.1 Clinical Trials Experience

Because clinical trials are conducted under widely varying conditions, adverse reaction rates observed in the clinical trials of a drug cannot be compared to rates in the clinical trials of another drug and may not reflect the rates observed in clinical

Intralipid 20% or equivalent soybean oil lipid emulsions functioned as the comparator in trials of the 4-oil mixed lipid emulsion *Isee Clinical Studies (14)].* The adverse reactions from these studies are included to present the clinical experience with Intralipid because Intralipid 30% is to be diluted down to 20% or lower for PN admixture.

The safety database for Intralipid or equivalent soybean oil lipid emulsion exposure in these studies include 393 patients (230 adults; 163 pediatric) in 9 clinical trials. Adult patients were exposed for 5 days to 4 weeks in 5 clinical trials. Intralipid or equivalent sovbean oil lipid emulsion was used as a component of PN which also included dextrose, amino acids, vitamins, and trace elements. Two of the 5 studies in adults were performed with Intralipid as a component of PN delivered in a 3-chamber bag

The background risk of major birth defects and miscarriage for the indicated population(s) is unknown. All pregnancies have a background risk of birth defect, loss, or other adverse outcomes. In the U.S. general population, the estimated background risk of major birth defects and miscarriage in clinically recognized pregnancies is 2% to 4% and 15% to 20%, respectively.

Clinical Considerations

Disease-Associated Maternal and/or Embryo-Fetal Risk Severe malnutrition in pregnant women is associated with preterm delivery, low birth weight, intrauterine growth restriction, congenital malformations, and perinatal mortality. Parenteral nutrition should be considered if the pregnant

woman's nutritional requirements cannot be fulfilled by oral or enteral intake

8.2 Lactation Risk Summary

Administration of the recommended dose of Intralipid is not expected to cause harm to a breastfed infant. There are no data on the presence of Intralipid in human or animal milk or its effects on milk production. Available published literature includes fewer than five reported cases of breastfed infants exposed to various lipid emulsions via lactation, and these cases did not report adverse events. The developmental and health benefits of breastfeeding should be considered along with the mother's clinical need for Intralipid and any potential adverse effects of Intralipid on the breastfed infant, or from the underlying

8.4 Pediatric Use

maternal condition.

Intralipid is contraindicated in pediatric patients with severe disorders of lipid metabolism [(see Contraindications (4)].

The safety and effectiveness of Intralipid have been established as a source of calories and essential fatty acids for PN in pediatric patients, including term and preterm neonates. Use of Intralipid in neonates is supported by evidence from short-term (i.e., 1- to 4- week) studies, and one study following neonates beyond 4 weeks Isee Clinical Studies (14.2)]. Use of Intralipid in older pediatric patients is supported by evidence from shortterm (i.e., <28 days) studies in pediatric patients 28 days to 12 years of age and additional evidence from studies in adults Isee Clinical Studies (14)]. The most common adverse reactions in Intralipid-treated pediatric patients were anemia, vomiting, gamma-glutamyltransferase increased, and cholestasis. PNAC, a precursor to PNALD, developed more frequently in Intralipidtreated patients than in patients treated with a comparator 4-oil mixed lipid emulsion Isee Warnings and Precautions (5.1) and Adverse Reactions (6.1)].

In the postmarketing setting, clinical decompensation with rapid infusion of intravenous lipid emulsion in neonates and infants, sometimes fatal, has been reported *(see Warnings and*) Precautions (5.1)]. Because of immature renal function, preterm

for formal statistical comparisons between Intralipid/equivalent soybean oil lipid emulsion and the comparator, they support Intralipid as a source of calories and essential fatty acids in adults. The lipid dosage was variable in these studies and adjusted to the patient's nutritional requirements.

Adult Study 1 was a double-blind, randomized, active-controlled, parallel-group, multicenter study in patients who required PN for at least 28 days. Seventy-five patients were enrolled, and 73 patients were treated with either Intralipid or the comparator. Changes in mean triglyceride levels from baseline values to Week 4 were similar in both the Intralipid and comparator groups. Mean albumin levels demonstrated a comparable decrease in both groups. Mean changes in body weight (kg) and BMI (kg/m2) were similar in both the Intralipid and the comparator groups. Adult Study 2 was a phase 3, randomized, double-blind, activecontrolled, multicenter study. A total of 249 postoperative adult patients were randomized to receive either an equivalent soybean oil lipid emulsion to Intralipid or the comparator for at least 5 days as part of their total parenteral nutrition (TPN) regimen. From baseline to Day 6, mean triglyceride levels increased similarly in both the soybean oil lipid emulsion and the comparator groups

Adult Study 3 was a double-blind randomized, active-controlled, parallel-group, single-center study in 32 adult patients who required TPN for 10 to 14 days. Patients were treated with either an equivalent soybean oil lipid emulsion to Intralipid or the comparator. The increase in mean triglyceride levels from baseline to the final assessment was similar in both the soybean oil lipid emulsion and the comparator groups.

14.2 Pediatric Clinical Studies

The efficacy of Intralipid compared to a 4-oil mixed lipid emulsion in pediatric patients of all age groups, including term and preterm neonates, was evaluated in 333 patients in 4 randomized active-controlled, double-blind, parallel-group controlled clinical studies. Although Pediatric Studies 1, 2, 3, and 4 were not designed for formal statistical comparisons between Intralipid and the comparator, they support Intralipid as a source of calories and essential fatty acids in pediatric patients. The 333 pediatric patients (163 Intralipid; 170 comparator) consisted of 296 patients who were <28 days old, 22 patients 29 days to <2 years old, and 15 patients 2 to <12 years old. Fifty percent of the pediatric patients were male and 87% were Caucasian. All patients received Intralipid or the comparator as part of a PN regimen. Nutritional efficacy in neonates was assessed by changes in anthropometric indices (body weight, height, head circumference). Nutritional efficacy in pediatric patients, 28 days to 12 years of age, was assessed by changes in triglyceride concentrations and fatty acid parameters.

Pediatric Study 1 enrolled 152 preterm and term neonates (birth up to 28 days) and 9 patients ranging in age from 29 to 153 days. Patients were treated with either Intralipid (n=78) or the comparator (n=83). A total of 119 patients (58 Intralipid: 61 comparator) received study treatment for ≥14 days. A total of 27

Table 2: Adverse Reactions in >1% of Adult Patients Treated with Intralipid/Soybean Oil Emulsion

Nu Adverse Reaction	umber of Patients in Soybean Oil Lipid Emulsion Group (N=230)	Number of Patients in 4-Oil Mixed Lipid Emulsion Comparator Group (N=229)
Nausea	26 (11%)	20 (9%)
Vomiting	12 (5%)	15 (7%)
Pyrexia	11 (5%)	9 (4%)
Hypertension	9 (4%)	6 (3%)
Headache	7 (3%)	3 (1%)
Hyperglycemia	5 (2%)	12 (5%)
Abdominal pain	5 (2%)	8 (4%)
Flatulence	4 (2%)	10 (4%)
Blood triglycerides increase	d 4 (2%)	6 (3%)
Sepsis	4 (2%)	5 (2%)
Diarrhea Diarrhea	4 (2%)	3 (1%)
Pneumonia	4 (2%)	3 (1%)
Pruritus Gamma-glutamyltransferase	4 (2%)	3 (1%)
increased	4 (2%)	2 (1%)

Less common adverse reactions occurring in ≤1% of adult patients who received Intralipid or equivalent soybean oil lipid emulsion were dyspepsia, urinary tract infection, anemia, infection, dyspnea, cholestasis, dysgeusia, increased blood alkaline phosphatase, tachycardia, liver function test abnormalities, dizziness, rash, and thrombophlebitis.

The 163 patients treated with Intralipid in four pediatric trials consisted of 147 patients <28 days of age, 9 patients 28 days to <2 years of age, and 7 patients 2 to 7 years of age; the duration of exposure was 7 to 84 days. Fifty-six percent of the pediatric patients were female, and 85% were Caucasian. Most pediatric patients were preterm neonates with feeding intolerance or other conditions requiring short-term (<29 days) PN.

neonates receiving prolonged treatment with Intralipid may be at risk for aluminum toxicity [see Warnings and Precautions (5.8)].

8.5 Geriatric Use

Reported clinical experience has not identified differences in responses between the elderly and younger patients. In general, dose selection for an elderly patient should be cautious, usually starting at the low end of the dosing range, reflecting the greater frequency of decreased hepatic, renal, or cardiac function, and of concomitant disease or drug therapy.

10 OVERDOSAGE

In the event of an overdose, serious adverse reactions may result Isee Warnings and Precautions (5.1, 5.5)]. Stop the infusion of admixtures containing Intralipid until triglyceride levels have normalized and symptoms have abated. The effects are usually reversible by stopping the lipid infusion. If medically appropriate, further intervention may be indicated. Lipids are not dialyzable from plasma.

11 DESCRIPTION

Intralipid is a sterile, non-pyrogenic, white, homogenous lipid emulsion for intravenous infusion as a source of calories and essential fatty acids for use in a pharmacy admixture program. The lipid content of Intralipid 30% Pharmacy Bulk Package is 0.3 g/mL and comprises soybean oil. The phosphate content is 15 mmol/L

The total energy content, including fat, phospholipids, and glycerin is 3,000 kcal/L.

Each 100 mL of Intralipid contains approximately 30 g soybean oil, 1.2 g egg yolk phospholipids, 1.7 g glycerin, water for injection, and sodium hydroxide for pH adjustment (pH 6 to 8.9). Intralipid has an osmolality of approximately 310 mOsm/kg water (which represents an osmolarity of 200 mOsm/L).

The soybean oil is a refined natural product consisting of a mixture of neutral triglycerides of predominantly unsaturated fatty acids with the following structure:

Where R₄C-, R₂C- and R₂C- are saturated and unsaturated fatty acid residues

patients received Intralipid for ≥29 days; 5 patients received Intralipid for the maximum study duration of 78-84 days.

Pediatric Studies 2 and 3 enrolled 60 and 84 preterm neonates, respectively, who were treated with either Intralipid or the comparator (72 neonates in each group). The median treatment duration for Intralipid group was 9 days in Pediatric Study 2 and 6 days in Pediatric Study 3.

Pediatric Study 4 enrolled 28 patients 5 months to <2 years of age and 15 patients 2 to 11.5 years of age. Patients were treated with either Intralipid (n=13) or the comparator (n=15) with a median treatment duration of 27 days.

In Pediatric Studies 1, 2 and 3, which enrolled neonates, Intralipidtreated patients showed increases in the median body weight. height/length, and head circumference (which was measured in Studies 1 and 3) comparable to the comparator-treated patients. Mean triglyceride levels from baseline to the final assessment in Pediatric Studies 1, 2, and 3 were variable in these neonates, but overall differences between groups were not considered clinically relevant. Mean triglyceride levels in Pediatric Study 4 were variable but remained within the normal range.

16 HOW SUPPLIED/STORAGE AND HANDLING

Intralipid 30% (lipid injectable emulsion, USP) is a sterile, homogeneous, milky, white lipid emulsion supplied as Pharmacy Bulk Package in Flexible Containers.

Product Code	Each	Unit of Sale
831834311	NDC 65219-537-01 500 mL Pharmacy Bulk Package Bag	NDC 65219-537-50 Package of 12

Store below 25°C (77°F). Avoid excessive heat. Do not freeze. If accidentally frozen, discard container. Store in the overpouch until ready for use.

Use the Pharmacy Bulk Package immediately for admixing after removal from the overpouch. If not used immediately for admixing, the product should be stored for no longer than 24 hours at 2°C to 8°C (36°F to 46°F). After removal from storage. and once the closure is penetrated, use Pharmacy Bulk Package contents within 4 hours Isee Dosage and Administration (2.2)].

<u>Admixtures</u>

Infuse admixtures containing Intralipid immediately. If admixtures are not used immediately, admixtures should be stored at 2°C to 8°C (36°F to 46°F) for no longer than 24 hours. After removal from storage, infuse within 24 hours Isee Dosage and Administration (2.2)].

Protect the admixed PN solution from light Isee Dosage and Administration (2.2)].

Table 3: Adverse Reactions in >1% of Pediatric Patients Treated with Intralipid

Ni Adverse Reaction	umber of Patients in Intralipid Group (N=163)	Number of Patients in 4-Oil Mixed Lipid Emulsion Comparator Group (N=170)
Anemia	33 (20%)	30 (18%)
Vomiting	16 (10%)	16 (9%)
Gamma-glutamyltransferase		
increased	12 (7%)	10 (6%)
Cholestasis	10 (6%)	7 (4%)
Pyrexia	7 (4%)	7 (4%)
C-reactive protein increased	7 (4%)	6 (4%)
Hyperbilirubinemia	7 (4%)	5 (3%)
Bilirubin conjugated increase		3 (2%)
Nosocomial infection Blood alkaline phosphatase i	6 (4%)	10 (6%)
ncreased	6 (4%)	1 (1%)
Abdominal pain	5 (3%)	4 (2%)
Hematocrit decreased	5 (3%)	2 (1%)
Metabolic acidosis	5 (3%)	2 (1%)
Diarrhea	4 (3%)	3 (2%)
Tachycardia	4 (3%)	3 (2%)
Thrombocytopenia Alanine aminotransferase	4 (3%)	3 (2%)
increased Aspartate aminotransferase	3 (2%)	1 (1%)
increased Parenteral nutrition-associat	3 (2%) ed	0 (0%)
liver disease	3 (2%)	0 (0%)

Less common adverse reactions occurring in ≤1% of pediatric patients who received Intralipid were hyperglycemia, sepsis, increased blood triglycerides, infection, fluid overload, hypertension, hypertriglyceridemia, rash, and hyperlipidemia.

In a randomized active-controlled, double-blind, parallel-group, multi-center study that included 152 neonates and 9 patients ranging in age from 29 to 153 days who were expected to require PN for at least 28 days, PNAC, a precursor to PNALD, developed more frequently in Intralipid-treated patients than in patients treated with a comparator 4-oil mixed lipid emulsion.

PNAC (defined as direct bilirubin >2 mg/dL with a second confirmed elevation >2 mg/dL at least 7 days later) occurred in 11.5% (9/78) in Intralipid-treated patients and 2.4% (2/83) of patients treated with a 4-oil mixed lipid emulsion. Most PNAC events occurred in patients who were treated for longer than

The estimated cumulative incidence of PNAC is shown in the Kaplan-Meier cumulative incidence curve in Figure 1 Isee Pediatric Clinical Studies (14.2)].

The major component fatty acids in Intralipid are linoleic acid (44% to 62%), oleic acid (19% to 30%), palmitic acid (7% to 14%), alpha-linolenic acid (4% to 11%), and stearic acid (1.4% to 5.5%). These fatty acids have the following chemical and structural formulas:

Linoleic Acid C ₁₈ H ₃₂ O ₂	CH2 CH2 CH=CH CH=CH CH2 CH2 CH2 CH2 CH2 CH2 CH2 CH2 CH2 C
Oleic Acid C ₁₈ H ₃₄ O ₂	H3C CH2 CH2 CH2 CH=CH CH2 CH2 CH2 CH2 CH2 CH2 CH2 CH2 CH2 C
Palmitic Acid C ₁₆ H ₃₂ O ₂	CH2
α -Linolenic Acid $C_{18}H_{30}O_2$	H ₃ C CH=CH CH=CH CH=CH CH ₂ CH ₂ CH ₂ CH ₂ CH ₂ CH ₂ OH
Stearic Acid C ₁₈ H ₃₆ O ₂	H3C CH2 CH2 CH2 CH2 CH2 CH2 CH2 CH2 OH

Purified egg phosphatides are a mixture of naturally occurring phospholipids which are isolated from the egg yolk. These phospholipids have the following general structure:

R₄C- and R₅C- contain saturated and unsaturated fatty acids that abound in neutral fats. R_x is primarily either the choline or ethanolamine ester of phosphoric acid.

Glycerin is chemically designated C₃H₈O₃ and is a clear colorless, hygroscopic syrupy liquid. It has the following structural formula:

The container-solution unit is a closed system and is not dependent upon entry of external air during administration. The container is overwrapped to provide protection from the physical environment and to provide an additional oxygen and moisture barrier when necessary.

PATIENT COUNSELING INFORMATION

When initiating administration of admixtures with Intralipid, discuss the following information with the patient or caregiver:

Clinical Decompensation with Rapid Infusion of Intravenous Lipid

Emulsion in Neonates and Infants Inform caregivers that acute respiratory distress and death may occur in neonates and infants after rapid infusion of intravenous lipid emulsions. If Intralipid is infused at home, instruct caregivers not to exceed the maximum infusion rate *Isee Warnings and* Precautions (5.1)].

Parenteral Nutrition-Associated Liver Disease and Other <u>Hepatobiliary Disorders</u>

Inform patients and caregivers that use of parenteral nutrition may result in parenteral nutrition- associated liver disease and/ or other hepatobiliary disorders Isee Warnings and Precautions

<u>Hypersensitivity Reactions</u>

Inform patients and caregivers that Intralipid may cause hypersensitivity reactions. If admixtures containing Intralipid are infused at home, instruct patients or caregivers to stop the infusion of admixtures containing Intralipid immediately and seek medical attention if a hypersensitivity reaction occurs, Isee Warnings and Precautions (5.3)1.

Inform patients and caregivers that patients who receive admixtures containing Intralipid are at risk of infection. If admixtures containing Intralipid are infused at home, instruct patients or caregivers to ensure aseptic techniques are used for the preparation and administration of admixtures containing Intralipid and to monitor for signs and symptoms of infection Isee Warnings and Precautions (5.4)].

Fat Overload Syndrome Inform patients and caregivers that fat overload syndrome has

been reported with the use of intravenous lipid emulsions. If admixtures containing Intralipid are infused at home, instruct patients or caregivers to stop the infusion of admixtures containing Intralipid if signs or symptoms of fat overload syndrome occur Isee Warnings and Precautions (5.5)1.

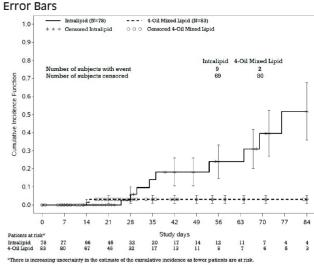
Refeeding Syndrome

If the patient is severely malnourished, inform patients and caregivers that administering parenteral nutrition including Intralipid may result in refeeding syndrome *Isee Warnings and* Precautions (5.6)1.

<u>Hypertriglyceridemia</u>

Inform patients and their caregivers about the risks of hypertriglyceridemia with Intralipid use Isee Warnings and Precautions (5.7)1.

Figure 1: Cumulative Incidence Curve of Time to Parenteral Nutrition-Associated Cholestasis (PNAC) with Standard



6.2 Postmarketing Experience

The following adverse reactions from voluntary reports have been reported with Intralipid. Because many of these reactions were reported voluntarily from a population of uncertain size, it is not always possible to reliably estimate their frequency or establish a causal relationship to drug exposure.

Cardiac disorders: palpitations

Gastrointestinal disorders: vomiting, nausea General disorders and administration site conditions: chills, chest

Nervous system disorders: dizziness Respiratory, thoracic, and mediastinal disorders: dyspnea

Immune system disorders: hypersensitivity Vascular disorders: phlebitis Blood and lymphatic system disorders: hypercoagulability

7 DRUG INTERACTIONS

discomfort, pyrexia

Soybean oil in Intralipid contains vitamin K1 which may counteract the anticoagulant activity of vitamin K antagonists such as warfarin. In patients who receive concomitant Intralipid and warfarin, increase monitoring of laboratory parameters for anticoagulant activity.

8 USE IN SPECIFIC POPULATIONS

8.1 Pregnancy Risk Summary

Administration of the recommended dose of Intralipid is not expected to cause major birth defects, miscarriage, or other adverse maternal or fetal outcomes. No animal reproduction studies have been conducted with Intralipid. There are risks to the fetus associated with severe malnutrition during pregnancy (see Clinical Considerations).

Intralipid contains no more than 25 mcg/L of aluminum.

The container is not made with natural rubber latex, PVC, or

12 CLINICAL PHARMACOLOGY

12.1 Mechanism of Action

Intralipid provides a biologically utilizable source of calories and essential fatty acids.

Fatty acids serve as an important substrate for energy production. The most common mechanism of action for energy production derived from fatty acid metabolism is beta oxidation. Fatty acids are also important for membrane structure and function, as precursors for bioactive molecules (such as prostaglandins), and as regulators of gene expression.

12.2 Pharmacodynamics

The pharmacodynamic effects of Intralipid have not been fully characterized.

12.3 Pharmacokinetics Intralipid provides fatty acids in the form of triglycerides which

are hydrolyzed by lipoprotein lipase to release free fatty acids. Linoleic acid and alpha-linolenic acid are metabolized within a common biochemical pathway through a series of desaturation and elongation steps. 13 NONCLINICAL TOXICOLOGY

13.1 Carcinogenesis, Mutagenesis, Impairment of Fertility Carcinogenicity, genetic toxicology, and animal fertility studies have not been performed with Intralipid.

14 CLINICAL STUDIES Intralipid 20% or equivalent soybean oil lipid emulsion functioned as the comparator for the 4-oil mixed lipid emulsion in the clinical studies described in sections 14.1 and 14.2. The trial results are included to present the clinical experience with Intralipid because Intralipid 30% is to be diluted downto 20% or lower for PN

14.1 Adult Clinical Studies

admixture.

The efficacy of Intralipid or equivalent soybean oil lipid emulsion compared to a 4-oil mixed lipid emulsion was evaluated in 3 clinical studies in adult patients. Nutritional efficacy in adult studies was assessed by changes in anthropometric indices (body weight, height, and body mass index [BMI]), changes in lipid and protein metabolism (albumin), and fatty acid parameters. Of the 354 adult patients (178 Intralipid; 176 comparator), 62% were male, 99% were Caucasian, and ages ranged from 19 to 96 years. All patients received Intralipid/equivalent soybean oil lipid emulsion or the comparator as part of a PN regimen. Although Adult Study 1, Adult Study 2, and Adult Study 3 were not designed

<u>Aluminum Toxicity</u>

Inform patients and their caregivers that prolonged PN administration in patients with renal impairment, including preterm neonates, may result in aluminum reaching toxic levels associated with central nervous system and bone toxicity Isee Warnings and Precautions (5.8)].

<u>Preparation and Administration Instructions</u>

If it is acceptable for a patient or caregiver to administer admixtures containing Intralipid at home, then provide recommendations on how to inspect and prepare, add compatible additives (when appropriate), administer, and store admixtures containing Intralipid Isee Dosage and Administration (2.1, 2.2)]. Inform patients or caregivers not to deviate from the administration instructions given by the healthcare provider.

Manufactured by:



Intralipid® is a registered trademark of Fresenius Kabi AB.

www.fresenius-kabi.com/us 451715C