### HIGHLIGHTS OF PRESCRIBING INFORMATION

These highlights do not include all the information needed to use HEPARIN SODIUM INJECTION safely and effectively. See full prescribing information for HEPARIN SODIUM INJECTION.

### HEPARIN SODIUM injection, for intravenous or subcutaneous use

### Initial U.S. Approval: 1939

### - INDICATIONS AND USAGE -HEPARIN SODIUM INJECTION is an anticoagulant indicated for (1)

· Prophylaxis and treatment of venous thrombosis and pulmonary embolism

- · Prevention of postoperative deep venous thrombosis and pulmonary embolism in patients undergoing major abdom inothoracic surgery or who, for other reasons, are at risk of developing thromboembolic disease
- Treatment of acute and chronic consumptive coagulopathies (disseminated intravascular coagulation)
- Prevention of clotting in arterial and cardiac surgery · Prophylaxis and treatment of peripheral arterial embolism
- Use as an anticoagulant in blood transfusions, extracorporeal circulation, and dialysis procedures

### - DOSAGE AND ADMINISTRATION -

<sup>†</sup> Based on 150 lb (68 kg) patient. Adjust dose based on laboratory monitoring

### Recommended Adult Dosages

<ul> <li>Therapeutic Anticoagul</li> </ul>	ant Effect with Full-Dose	e Heparin† (2.4)	
Deep Subcutaneous (Intrafat) Injection Use a different site for each injection	Initial Dose	5,000 units by intravenous injection, followed by 10,000 to 20,000 units of a concentrated solution, subcutaneously	
	Every 8 hours or	8,000 to 10,000 units of a concentrated solution	
	Every 12 hours	15,000 to 20,000 units of a concentrated solution	
Intermittent Intravenous Injection	Initial dose	10,000 units, either undiluted or in 50 to 100 mL of 0.9% Sodiui Chloride Injection, USP	
	Every 4 to 6 hours	5,000 to 10,000 units, either undiluted or in 50 to 100 ml of 0.9% Sodium Chloride Injection, USP	
	Initial dose	5,000 units by intravenous injection	

20,000 to 40,000 units/24 hours in 1000 mL of 0.9% Sodiun

Chloride Injection, USP (or in any compatible solution) for infus

### FULL PRESCRIBING INFORMATION: CONTENTS\*

### INDICATIONS AND USAGE

- DOSAGE AND ADMINISTRATION
- Preparation for Administratio
- Laboratory Monitoring for Efficacy and Safety Therapeutic Anticoagulant Effect with Full-Dose Heparir
- 2.4 Pediatric Use 2.5 Cardiovascular Surgery
- 2.6 Low-Dose Prophylaxis of Postoperative Thromboembolism
- 2.7 Blood Transfusion
- 3 Converting to Warfarin 2.9 Converting to Oral Anticoagulants other than Warfarin
- 2.10 Extracorporeal Dialysis
- 3 DOSAGE FORMS AND STRENGTHS
- 4 CONTRAINDICATIONS
- 5 WARNINGS AND PRECAUTIONS
- 5.1 Fatal Medication Errors
- 5.2 Hemorrhage 5.3 Heparin-Induced Thrombocytopenia and Heparin-Induced Thrombocytopenia and Thrombosis
- Thrombocytopenia
- 5.6 Coagulation Testing and Monitoring 5.7 Heparin Resistance
- 5.8 Hypersensitivity

### FULL PRESCRIBING INFORMATION

### 1 INDICATIONS AND USAGE Heparin Sodium Injection is indicated for

Prophylaxis and treatment of venous thrombosis and pulmonary embolism;

- Prevention of postoperative deep venous thrombosis and pulmonary embolism in patients undergoing major abdominothoracic surgery or who, for other reasons, are at risk of developing thromboembolic disease;
- Atrial fibrillation with embolization
- Treatment of acute and chronic consumptive coagulopathies (disseminated intravascular coagulation);
- Prevention of clotting in arterial and cardiac surgery;
- Prophylaxis and treatment of peripheral arterial embolism.
- Anticoagulant use in blood transfusions, extracorporeal circulation, and dialysis procedures.

### 2 DOSAGE AND ADMINISTRATION

### 2.1 Preparation for Administration

Confirm the choice of the correct Heparin Sodium Injection vial to ensure that the 1 mL vial is not confused with a "catheter lock flush" vial or other 1 mL vial of incorrect strength [see Warnings and Precautions (5.1)]. Confirm the selection of the correct formulation and strength prior to administration of the drug.

When heparin is added to an infusion solution for continuous intravenous administration, invert the container repeatedly to ensure adequate mixing and prevent pooling of the heparin in the solution. Inspect parenteral drug products visually for particulate matter and discoloration prior to administration, whenever

solution and container permit. Use only if solution is clear and the seal is intact. Do not use if solution is discolored

Administer Heparin Sodium Injection by intermittent intravenous injection, intravenous infusion, or deep subcutaneous (intrafat, i.e., above the iliac crest or abdominal fat layer) injection. Do not administer Heparin Sodium Injection by ntramuscular injection because of the risk of hematoma at the injection site [see Adverse Reactions (6)].

### 2.2 Laboratory Monitoring for Efficacy and Safety

Adjust the dosage of Heparin Sodium Injection according to the patient's coagulation test results. Dosage is considered adequate when the activated partial thromboplastin time (aPTT) is 1.5 to 2 times normal or when the whole blood clotting time is elevated approximately 2.5 to 3 times the control value. When initiating treatment with Heparin Sodium Injection by continuous intravenous infusion, determine the coagulation status (aPTT, INR, platelet count) and continue to follow aPTT approximately every 4 hours and then at appropriate intervals therea When the drug is administered intermittently by intravenous injection, perform coagulation tests before each 2.7 Blood Transfusion injection during the initiation of treatment and at appropriate intervals thereafter. After deep subcutaneous (intrafat) injections, tests for adequacy of dosage are best performed on samples drawn 4 to 6 hours after the injection. Periodic platelet counts and hematocrits are recommended during the entire course of heparin therapy, regardless

### 2.3 Therapeutic Anticoagulant Effect with Full-Dose Heparin

The dosing recommendations in Table 1 are based on clinical experience. Although dosages must be adjusted for the individual patient according to the results of suitable laboratory tests, the following dosage schedules may be

## Table 1: Recommended Adult Full-Dose Heparin Regimens for Therapeutic Anticoagulant Effect

METHOD OF ADMINISTRATION	FREQUENCY	RECOMMENDED DOSE [based on 150 lb (68 kg) patient]	
Deep Subcutaneous (Intrafat) Injection	Initial Dose	5,000 units by intravenous injection, followed by 10,000 20,000 units of a concentrated solution, subcutaneously	
A different site should be used for each injection to prevent the development of massive hematoma	Every 8 hours or Every 12 hours	8,000 to 10,000 units of a concentrated solution 15,000 to 20,000 units of a concentrated solution	

### Injection (Preservative-Free) Single-Dose Prefilled Syring

### • 5,000 USP units per mL

• Severe thrombocytopenia (4) When suitable blood coagulation tests, e.g., the whole blood clotting time, partial thromboplastin time, etc., cannot be performed at appropriate intervals (4)

### • An uncontrolled active bleeding state, except when this is due to disseminated intravascular coagulation (4) WARNINGS AND PRECAUTIONS -

- CONTRAINDICATIONS

DOSAGE FORMS AND STRENGTHS -

### • Fatal Medication Errors: Confirm choice of correct strength prior to administration (5.1)

# • Hemorrhage: Fatal cases have occurred. Use caution in conditions with increased risk of hemorrhage (5.2)

- HIT and HITTS: Monitor for signs and symptoms and discontinue if indicative of HIT and HITTS (5.3)
- Monitoring: Blood coagulation tests guide therapy for full-dose heparir
- Monitor platelet count and hematocrit in all patients receiving heparin (5.5, 5.6)
- ----- ADVERSE REACTIONS -Most common adverse reactions are hemorrhage, thrombocytopenia, HIT and HITTS, injection site irritation, general hypersensitivity reactions, and elevations of aminotransferase levels. (6.1)

### To report SUSPECTED ADVERSE REACTIONS, contact Fresenius Kabi USA Inc. at, LLC 1-800-551-7176 or FDA at 1-800-FDA-1088 or www.fda.gov/medwatch.

# Drugs that interfere with platelet aggregation: May induce bleeding (7.2)

# — USE IN SPECIFIC POPULATIONS

- Pregnancy: Preservative-free formulation recommended. Limited human data in pregnant women. (8.1)
- Lactation: Advise females not to breastfeed. (8.2)
- Pediatric Use: Use preservative-free formulation in neonates and infants. (8.4) • Geriatric Use: A higher incidence of bleeding reported in patients, particularly women, over 60 years of age. (8.5)
- See 17 for PATIENT COUNSELING INFORMATION

- 6 ADVERSE REACTIONS 6.1 Postmarketing Experience 7 DRUG INTERACTIONS
- 7.1 Oral Anticoagulants 7.2 Platelet Inhibitors 7.3 Other Interactions
- 8 USE IN SPECIFIC POPULATIONS
- 8.2 Lactation 8.4 Pediatric Use
- 8.5 Geriatric Use 10 OVERDOSAGE
- 11 DESCRIPTION
- 12 CLINICAL PHARMACOLOGY
- 12.1 Mechanism of Action 12.2 Pharmacodynamics 12.3 Pharmacokinetic
- 13 NONCLINICAL TOXICOLOGY
- 13.1 Carcinogenesis, Mutagenesis, Impairment of Fertility 16 HOW SUPPLIED/STORAGE AND HANDLING
- 17 PATIENT COUNSELING INFORMATION
- \* Sections or subsections omitted from the full prescribing information are not listed.

### Table 1: Recommended Adult Full-Dose Heparin Regimens for Therapeutic Anticoagulant Effect (Cont'd.)

	Intermittent Intravenous Injection	Initial Dose 10,000 units, either undiluted or in 50 to 100 mL of 0.9% Sodium Chloride Injection, USP	
jor		Every 4 to 6 hours	5,000 to 10,000 units, either undiluted or in 50 to 100 mL of 0.9% Sodium Chloride Injection, USP
•	Intravenous Infusion	Initial Dose	5,000 units by intravenous injection
		Continuous	20,000 to 40,000 units/24 hours in 1000 mL of 0.9% Sodium Chloride Injection, USP (or in any compatible solution) for infusion

Use preservative-free Heparin Sodium Injection in neonates and infants. There are no adequate and well controlled studies on heparin use in pediatric patients. Pediatric dosing recommen dations are based on clinical experience. In general, the following dosage schedule may be used as a guideline in pediatric patients

Initial Dose 75 to 100 units/kg (Intravenous bolus over 10 minutes) Infants: 25 to 30 units/kg/hour

Xa level of 0.35 to 0.70

Infants < 2 months have the highest requirements (average 28 units/kg/hour) Children > 1 year of age: 18 to 20 units/kg/hour; Older children may require less heparin, similar to weight-adjusted adult dosage Adjust heparin to maintain APTT of 60 to 85 seconds, assuming this reflects an anti-Factor

Patients undergoing total body perfusion for open-heart surgery should receive an initial dose of not less than 150 units of heparin sodium per kilogram of body weight. Frequently, a dose of 300 units per kilogram is used for procedures estimated to last less than 60 minutes, or 400 units per kilogram for those estimated to last longer than

### Low-Dose Prophylaxis of Postoperative Thromboembolism

The most widely used dosage has been 5,000 units 2 hours before surgery and 5,000 units every 8 to 12 hours thereafter for 7 days or until the patient is fully ambulatory, whichever is longer. Administer the heparin by deep subcutaneous (intrafat, i.e., above the iliac crest or abdominal fat layer, arm, or thigh) injection with a fine (25 to 26-gauge) needle to minimize tissue trauma.

Add 450 USP units to 600 USP units of heparin sodium per 100 mL of whole blood to prevent coagulation. Usually, 7,500 USP units of heparin sodium are added to 100 mL of 0.9% Sodium Chloride Injection, USP (or 75,000 USP units per 1000 mL of 0.9% Sodium Chloride Injection, USP) and mixed; from this sterile solution, 6 mL to 8 mL are added per 100 mL of whole blood.

### 2.8 Converting to Warfarin

To ensure continuous anticoagulation when converting from Heparin Sodium Injection to warfarin, continue full heparin therapy for several days until the INR (prothrombin time) has reached a stable therapeutic range. Heparin therapy may then be discontinued without tapering [see Drug Interactions (7.1)].

# 2.9 Converting to Oral Anticoagulants other than Warfarin

For patients currently receiving intravenous heparin, stop intravenous infusion of heparin sodium immediately after administering the first dose of oral anticoagulant; or for intermittent intravenous administration of heparin sodium, 7.1 start oral anticoagulant 0 to 2 hours before the time that the next dose of heparin was to have been administered 2.10 Extracorporeal Dialysis

Follow equipment manufacturers' operating directions carefully. A dose of 25 units/kg to 30 units/kg followed by

an infusion rate of 1,500 units/hour to 2,000 units/hour is suggested based on pharmacodynamic data if specific

### manufacturers' recommendations are not available. DOSAGE FORMS AND STRENGTHS

Heparin Sodium Injection, USP preservative-free is available as follows: 5,000 USP units/mL single-dose prefilled syringes

Revised: 4/2021

CONTRAINDICATIONS

The use of Heparin Sodium Injection is contraindicated in patients with the following conditions:

- History of heparin-induced thrombocytopenia and heparin-induced thrombocytopenia and thrombosis /see Warnings and Precautions (5.3)];
- Known hypersensitivity to heparin or pork products (e.g., anaphylactoid reactions) [see Adverse Reactions (6.1)]. In whom suitable blood coagulation tests, e.g., the whole blood clotting time, partial thromboplastin time, etc.
- cannot be performed at appropriate intervals (this contraindication refers to full-dose heparin; there is usually no need to monitor coagulation parameters in patients receiving low-dose heparin)
- An uncontrolled active bleeding state [see Warnings and Precautions (5.2)], except when this is due to disseminated intravascular coagulation

### WARNINGS AND PRECAUTIONS

### 5.1 Fatal Medication Errors

Do not use Heparin Sodium Injection as a "catheter lock flush" product. Heparin Sodium Injection is supplied in syringes containing 5,000 units in 1 mL of heparin. Fatal hemorrhages have occurred in pediatric patients due to edication errors in which 1 mL Heparin Sodium Injection vials were confused with 1 mL "catheter lock flush" vials. Carefully examine all Heparin Sodium Injection syringes to confirm the correct syringe choice prior to administration

### 5.2 Hemorrhage

Avoid using heparin in the presence of major bleeding, except when the benefits of heparin therapy outweigh the potential risks

Hemorrhage can occur at virtually any site in patients receiving heparin. Fatal hemorrhages have occurred. Adrenal nemorrhage (with resultant acute adrenal insufficiency), ovarian hemorrhage, and retroperitoneal hemorrhage have occurred during anticoagulant therapy with heparin [see Adverse Reactions (6.1)]. A higher incidence of bleeding has been reported in patients, particularly women, over 60 years of age [see Clinical Pharmacology (12.3)]. An unexplained fall in hematocrit, fall in blood pressure or any other unexplained symptom should lead to serious consideration of

- Use heparin sodium with caution in disease states in which there is increased risk of hemorrhage, including: Cardiovascular - Subacute bacterial endocarditis, severe hyperten Surgical - During and immediately following (a) spinal tap or spinal anesthesia or (b) major surgery, especially
- involving the brain, spinal cord, or eye. Hematologic - Conditions associated with increased bleeding tendencies, such as hemophilia, thrombocytopenia
- and some vascular purpuras. Patients with hereditary antithrombin III deficiency receiving concurrent antithrombin III therapy - The anticoagulant effect of heparin is enhanced by concurrent treatment with antithrombin III (human) in
- patients with hereditary antithrombin III deficiency. To reduce the risk of bleeding, reduce the heparin dose

  8.2 Lactation during concomitant treatment with antithrombin III (human) Gastrointestinal - Ulcerative lesions and continuous tube drainage of the stomach or small intestine. Other - Menstruation, liver disease with impaired hemostasis

### 5.3 Heparin-Induced Thrombocytopenia and Heparin-Induced Thrombocytopenia and Thrombosis Heparin-induced thrombocytopenia (HIT) is a serious antibody-mediated reaction. HIT occurs in patients treated

with heparin and is due to the development of antibodies to a platelet Factor 4-heparin complex that induce in vivo platelet aggregation. HIT may progress to the development of venous and arterial thromboses, a condition referred to as heparin-induced thrombocytopenia with thrombosis (HITT). Thrombotic events may also be the initial presentation for HITT. These serious thromboembolic events include deep vein thrombosis, pulmonary embolism, cerebral vein 8. thrombosis, limb ischemia, stroke, myocardial infarction, mesenteric thrombosis, renal arterial thrombosis, skin necrosis, gangrene of the extremities that may lead to amputation, and possibly death. If the platelet count falls below 100,000/mm<sup>3</sup> or if recurrent thrombosis develops, promptly discontinue heparin, evaluate for HIT and HITT, and, if necessary, administer an alternative anticoagulan

HIT or HITT can occur up to several weeks after the discontinuation of heparin therapy. Patients presenting with hrombocytopenia or thrombosis after discontinuation of heparin sodium should be evaluated for HIT or HITT.

### 5.5 Thrombocytopenia

Thrombocytopenia in patients receiving heparin has been reported at frequencies up to 30%. It can occur 2 to 8.5 Geriatric Use 20 days (average 5 to 9) following the onset of heparin therapy. Obtain platelet counts before and periodically during heparin therapy. Monitor thrombocytopenia of any degree closely. If the count falls below 100,000/mm3 or if recurrent thrombosis develops, promptly discontinue heparin, evaluate for HIT and HITT, and, if necessary, administer an alternative anticoagulant [see Warnings and Precautions (5.3)]. 5.6 Coagulation Testing and Monitoring

When using a full dose heparin regimen, adjust the heparin dose based on frequent blood coagulation tests. If the

oagulation test is unduly prolonged or if hemorrhage occurs, discontinue heparin promptly [see Overdosage (10)].

Periodic platelet counts and hematocrits are recommended during the entire course of heparin therapy, regardless

### of the route of administration [see Dosage and Administration (2.3)

Heparin Resistance Resistance to heparin is frequently encountered in fever, thrombosis, thrombophlebitis, infections with thrombosing tendencies, myocardial infarction, cancer, in postsurgical patients, and patients with antithrombin III deficiency. Close toring of coagulation tests is recommended in these cases. Adjustment of heparin doses based on anti-Factor

atients with documented hypersensitivity to heparin should be given the drug only in clearly life- threatening Because Heparin Sodium Injection is derived from animal tissue, it should be used with caution in patients with a 11

### history of allergy.

ADVERSE REACTIONS The following clinically significant adverse reactions are described elsewhere in the labeling

- Hemorrhage [see Warnings and Precautions (5.2)] Heparin-Induced Thrombocytopenia and Heparin-Induced Thrombocytopenia and Thrombosis [see Warnings and
- Precautions (5.3)] • Thrombocytopenia [see Warnings and Precautions (5.5)]
- Heparin Resistance [see Warnings and Precautions (5.7) Hypersensitivity [see Warnings and Precautions (5.8)]

### 6.1 Postmarketing Experience

The following adverse reactions have been identified during post approval use of Heparin Sodium Injection. Because these reactions are reported voluntarily from a population of uncertain size, it is not always possible to reliably stimate their frequency or establish a causal relationship to drug exposure

- Hemorrhage is the chief complication that may result from heparin therapy [see Warnings and Precautions (5.2)]. Gastrointestinal or urinary tract bleeding during anticoagulant therapy may indicate the presence of an underlying occult lesion. Bleeding can occur at any site but certain specific hemorrhagic complications may be difficult to detect:
- Adrenal hemorrhage, with resultant acute adrenal insufficiency, has occurred with heparin therapy, including atal cases. • Ovarian (corpus luteum) hemorrhage developed in a number of women of reproductive age receiving
- short- or long-term heparin therapy. Retroperitoneal hemorrhage HIT and HITT, including delayed onset cases (see Warnings and Precautions (5.3)). · Local Irritation - Local irritation, erythema, mild pain, hematoma or ulceration may follow deep subcutaneous
- use, the intramuscular route is not recommended Histamine-like reactions – Such reactions have been observed at the site of injections. Necrosis of the skin has and Precautions (5.3)1. Hypersensitivity – Generalized hypersensitivity reactions have been reported, with chills, fever and urticaria as the

(intrafat) injection of heparin sodium. Because these complications are much more common after intramuscular

most usual manifestations, and asthma, rhinitis, lacrimation, headache, nausea and vomiting, and anaphylactoid

- reactions, including shock, occurring less frequently. Itching and burning, especially on the plantar side of the feet, may occur. [see Warnings and Precautions (5.8)] • Elevations of aminotransferases – Significant elevations of aspartate aminotransferase (AST) and alanine
- aminotransferase (ALT) levels have occurred in patients who have received heparin Miscellaneous - Osteoporosis following long-term administration of high doses of heparin, cutaneous necrosis after systemic administration, suppression of aldosterone synthesis, delayed transient alopecia, priapism, and rebound hyperlipemia on discontinuation of heparin sodium have also been reported.

### DRUG INTERACTIONS Oral Anticoagulants

Heparin sodium may prolong the one-stage prothrombin time. Therefore, when heparin sodium is given with dicumarol or warfarin sodium, a period of at least 5 hours after the last intravenous dose or 24 hours after the last ubcutaneous dose should elapse before blood is drawn, if a valid prothrombin time is to be obtained.

### Drugs such as NSAIDS (including salicylic acid, ibuprofen, indomethacin, and celecoxib), dextran, phenylbutazone,

thienopyridines, dipyridamole, hydroxychloroquine, glycoprotein IIb/IIIa antagonists (including abciximab, eptifibatide, and tirofiban), and others that interfere with platelet-aggregation reactions (the main hemostatic defense of neparinized patients) may induce bleeding and should be used with caution in patients receiving heparin sodium. To reduce the risk of bleeding, a reduction in the dose of antiplatelet agent or heparin is recommended.

7.3 Other Interactions

igitalis, tetracyclines, nicotine or antihistamines may partially counteract the anticoagulant action of heparin sodium. Intravenous nitroglycerin administered to heparinized patients may result in a decrease of the partial romboplastin time with subsequent rebound effect upon discontinuation of nitroglycerin. Careful monitoring of partial thromboplastin time and adjustment of heparin dosage are recommended during coadministration of heparin and intravenous nitroglycerin

Antithrombin III (human) – The anticoagulant effect of heparin is enhanced by concurrent treatment with antithrombin III human) in patients with hereditary antithrombin III deficiency. To reduce the risk of bleeding, a reduced dosage of

eparin is recommended during treatment with antithrombin III (human). USE IN SPECIFIC POPULATIONS

There are no available data on Heparin Sodium Injection use in pregnant women to inform a drug- associated risk of major birth defects and miscarriage. In published reports, heparin exposure during pregnancy did not show evidence of an increased risk of adverse maternal or fetal outcomes in humans. No teratogenicity, but early embryo-fetal death was observed in animal reproduction studies with administration of heparin sodium to pregnant rats and rabbits during organogenesis at doses approximately 10 times the maximum recommended human dose (MRHD) of 45,000 units/ day [see Data]. Consider the benefits and risks of Heparin Sodium Injection for the mother and possible risks to the fetus when prescribing Heparin Sodium Injection to a pregnant woman.

f available, preservative-free Heparin Sodium Injection is recommended when heparin therapy is needed during The background risk of major birth defects and miscarriage for the indicated population is unknown. In the

# U.S. general population, the estimated background risk of major birth defects and miscarriage in clinically recognized pregnancies is 2-4% and 15-20%, respectively.

### Human Data

The maternal and fetal outcomes associated with uses of heparin via various dosing methods and administration outes during pregnancy have been investigated in numerous studies. These studies generally reported normal deliveries with no maternal or fetal bleeding and no other complications.

on body weight. The number of early resorptions increased in both species. There was no evidence of teratogenic

### In a published study conducted in rats and rabbits, pregnant animals received heparin intravenously during organogenesis at a dose of 10,000 units/kg/day, approximately 10 times the maximum human daily dose based

If available, preservative-free Heparin Sodium Injection is recommended when heparin therapy is needed during lactation. There is no information regarding the presence of Heparin Sodium Injection in human milk, the effects on the breastfed infant, or the effects on milk production. Due to its large molecular weight, heparin is not likely to be excreted in human milk, and any heparin in milk would not be orally absorbed by a nursing infant. The developmental and health benefits of breastfeeding should be considered along with the mother's clinical need for Heparin Sodium Injection and any potential adverse effects on the breastfed infant from Heparin Sodium Injection

# There are no adequate and well controlled studies on heparin use in pediatric patients. Pediatric dosing recommen

dations are based on clinical experience [see Dosage and Administration (2.5)] Carefully examine all Heparin Sodium Injection syringes to confirm choice of the correct strength prior to admin stration of the drug. Pediatric patients, including neonates, have died as a result of medication errors in which Heparin Sodium Injection vials have been confused with "catheter lock flush" vials [see Warnings and Precaution

There are limited adequate and well-controlled studies in patients 65 years and older, however, a higher incidence

of bleeding has been reported in patients, particularly women, over 60 years of age [see Warnings and Precautions

or from the underlying maternal condition [see Use in Specific Populations (8.4)]

Use preservative-free Heparin Sodium Injection in neonates and infants.

### (5.2)]. Patients over 60 years of age may require lower doses of heparin. Lower doses of heparin may be indicated in these patients [see Clinical Pharmacology (12.3)

Bleeding is the chief sign of heparin overdosage. Neutralization of Heparin Effect

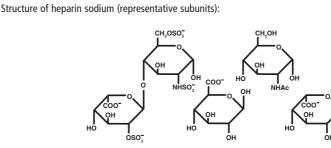
When clinical circumstances (bleeding) require reversal of the heparin effect, protamine sulfate (1% solution) by slow infusion will neutralize heparin sodium. No more than 50 mg should be administered, very slowly, in any 10-minute period. Each mg of protamine sulfate neutralizes approximately 100 USP heparin units. The amount of protamine required decreases over time as heparin is metabolized. Although the metabolism of heparin is complex, - Do not introduce any other fluid into the syringe at any time. it may, for the purpose of choosing a protamine dose, be assumed to have a half-life of about 1/2 hour after

Because fatal reactions often resembling anaphylaxis have been reported with protamine, it should be given only

### when resuscitation techniques and treatment of anaphylactoid shock are readily available. For additional information consult the labeling of Protamine Sulfate Injection.

OVERDOSAGE

DESCRIPTION Heparin is a heterogeneous group of straight-chain anionic mucopolysaccharides, called glycosaminoglycans, possessing anticoagulant properties. It is composed of polymers of alternating derivations of  $\alpha$ -D-glucosamido 2. Remove the syringe from the outer packaging. (See Figure 2) N-sulfated O-sulfated or N-acetylated) and O-sulfated uronic acid ( $\alpha$ -L iduronic acid or  $\beta$ -D-glucoronic acid).



Heparin Sodium Injection, USP is a sterile solution of heparin sodium derived from porcine intestinal mucosa, standardized for anticoagulant activity. It is to be administered by intravenous or deep subcutaneous routes. The potency is determined by a biological assay using a USP reference standard based on units of heparin activity per

### Heparin Sodium Injection, USP, preservative-free is available in the following concentration: Heparin Sodium Sodium Chloride 5,000 USP units / 1 mL

pH 5.0-7.5; sodium hydroxide and/or hydrochloric acid added, if needed, for pH adjustment.

doses of heparin. The bleeding time is usually unaffected by heparin.

### CLINICAL PHARMACOLOGY 12.1 Mechanism of Action

Heparin interacts with the naturally occurring plasma protein, Antithrombin III, to induce a conformational change, which markedly enhances the serine protease activity of Antithrombin III, thereby inhibiting the activated coaquiatio factors involved in the clotting sequence, particularly Xa and IIa. Small amounts of heparin inhibit Factor Xa, and larger amounts inhibit thrombin (Factor IIa). Heparin also prevents the formation of a stable fibrin clot by inhibiting the activation of the fibrin stabilizing factor. Heparin does not have fibrinolytic activity; therefore, it will not lyse existing clots. 2 Pharmacodynamics

### 12.3 Pharmacokinetics

Heparin is not absorbed through the gastrointestinal tract and therefore administered via parenteral route. Peak This "Instructions for Use" has been approved by the U.S. Food and Drug Administration. Revised: November 2020 plasma concentration and the onset of action are achieved immediately after intravenous administration Distribution Heparin is highly bound to antithrombin, fibrinogens, globulins, serum proteases and lipoproteins. The volume of

# Elimination

Heparin does not undergo enzymatic degradation.

distribution is 0.07 L/ka.

Heparin is mainly cleared from the circulation by liver and reticuloendothelial cells mediated uptake into extravascular space. Heparin undergoes biphasic clearance, a) rapid saturable clearance (zero order process due to binding to proteins, endothelial cells and macrophage) and b) slower first order elimination. The plasma half-life is dose-dependent and it ranges from 0.5 to 2 h.

### Specific Populations Geriatric patients

Patients over 60 years of age, following similar doses of heparin, may have higher plasma levels of heparin and longer activated partial thromboplastin times (APTTs) compared with patients under 60 years of age [see Use in Specific Populations (8.5)].

### 13 NONCLINICAL TOXICOLOGY

Discard unused portion

13.1 Carcinogenesis, Mutagenesis, Impairment of Fertility

No long-term studies in animals have been performed to evaluate carcinogenic potential of heparin. Also, no oduction studies in animals have been performed concerning mutagenesis or impairment of fertility.

### HOW SUPPLIED/STORAGE AND HANDLING

Heparin Sodium Injection, USP preservative-free is available as:

Product Code	Unit of Sale	Strength	Each
757810	NDC 76045-108-10	5,000 USP units	NDC 76045-108-00
	Unit of 24	per 1 mL	1 mL pre-filled single-dose syringe

Store at 20°-25°C (68°-77°F) [See USP Controlled Room Temperature]

### Do not place syringe on a sterile field. 17 PATIENT COUNSELING INFORMATION

### Inform patients that it may take them longer than usual to stop bleeding, that they may bruise and/or bleed more easily when they are treated with heparin, and that they should report any unusual bleeding or bruising to their

### Inform patients that generalized hypersensitivity reactions have been reported. Necrosis of the skin has been reported at the site of subcutaneous injection of heparin [see Warnings and Precautions (5.8), Adverse Reactions (6.1)].

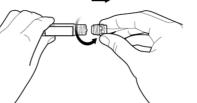
Figure 1: Outer Packaging and Prefilled Syringe

Label (Do not remove) Luer Lock Collai

Do not dilute for IV push.

# 1. Inspect the outer packaging (blister pack) to confirm the integrity of the packaging. Do not use if the blister pack or

3. Visually inspect the syringe, Parenteral drug products should be inspected visually for particulate matter and discoloration



6. Administer the dose ensuring that pressure is maintained on the plunger rod during the entire administration.

7. Discard the used syringe into an appropriate receptacle.

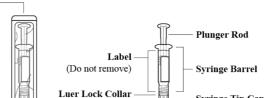
# FRESENIUS

www.fresenius-kabi.com/us

Advise patients to inform physicians and dentists that they are receiving heparin before any surgery is scheduled [see Warnings and Precautions (5.2)].

venous and arterial thromboses, a condition known as heparin-induced thrombocytopenia and thrombosis (HITT). HIT and HITT can occur up to several weeks after the discontinuation of heparin therapy [see Warnings and Precautions

### Because of the risk of hemorrhage, advise patients to inform their physicians and dentists of all medications they are taking, including non-prescription medications, and before starting any new medication [see Drug Interactions



Do not use this product on a sterile field

### the prefilled syringe has been damaged



prior to administration, whenever solution and container permit.

Various times (activated clotting time, activated partial thromboplastin time, prothrombin time, whole blood clotting

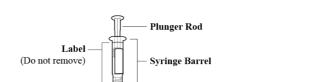
For more information concerning this drug, please call Fresenius Kabi USA, LLC at 1-800-551-7176.

Lake Zurich, IL 60047

physician. Hemorrhage can occur at virtually any site in patients receiving heparin. Fatal hemorrhages have occurred [see Warnings and Precautions (5.2)]

Inform patients of the risk of heparin-induced thrombocytopenia (HIT). HIT may progress to the development of

# Outer Package



This product is for single-dose only.

Do not re-sterilize the syringe



4. Twist off the syringe tip cap. Do not remove the label around the luer lock collar. (See Figure 3)

Expel air bubble(s). Adjust the dose (if applicable).

time) are prolonged by full therapeutic doses of heparin; in most cases, they are not measurably affected by low To report SUSPECTED ADVERSE REACTIONS, contact Fresenius Kabi USA, LLC at 1-800-551-7176 or FDA at 1-800-FDA-1088 or www.fda.gov/medwatch

The brand names mentioned in this document are the trademarks of their respective owners.

# III KABI

451593



LZt 26919t

Heparin Sodium